THE CAMELLIA[©]

OPTIONAL MODERN FARMHOUSE





ELEVATIONS

INCLUDED ELEVATION A

OPTIONAL ELEVATION B

OPTIONAL ELEVATION C

OPTIONAL MODERN FARMHOUSE OPTIONAL CRAFTSMAN ELEVATION





Powder Scott

Covered Porch Elevation B

Garage 1977 x 21141

> Covered Porch Elevation C



Covered Porch Modern Farmhouse Elevation



Covered Porch Craftsman Elevation



Second Floor Elevation B



teres t

Garage 19-7" x 21"-4"

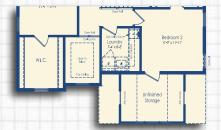
Second Floor Elevation C



Sar B

Garage 1917*x2114*

Second Floor Modern Farmhouse Elevation



Second Floor Craftsman Elevation

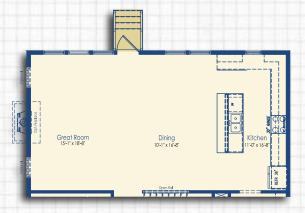


THE CAMELLIA

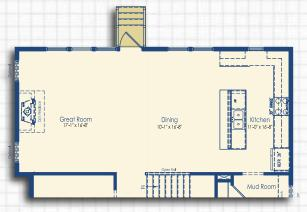
Beds	3 - 6
Baths	2 - 5
Heated Sq. Ft.	2,490 - 4,803
Total Sq. Ft.	3,083 - 6,000



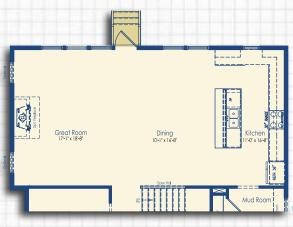
FIRST FLOOR OPTIONS



Optional Rear Extension



Optional Great Room Side Extension



Optional Rear and Great Room Side Extensions

SQUARE FOOTAGE

Great Room Extension	+35
Rear Extension	+72
Rear and Great Room Extension	+111
*Floor plan dimensions are approximate	

FIRST FLOOR OPTIONS



Optional Study



Optional Study with Bay Window



Optional Den



Optional Den with Bay Window



Optional Bedroom 4 with Bath 3



Optional Bedroom 4 with Bay Window & Bath 3



Optional Inset Fireplace with Great Room Side Extension

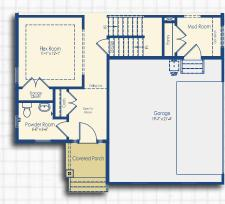


Optional Inset Fireplace with Built-ins and Great Room Side Extension

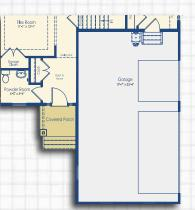
GARAGE OPTIONS



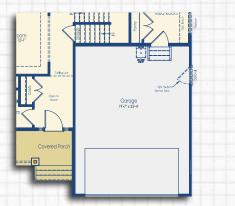
Optional 4' Garage Extension Elevation A



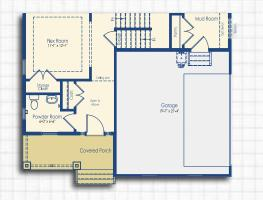
Optional Side Load Garage Elevation A



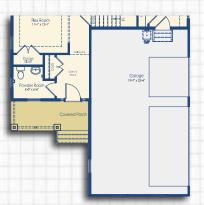
Optional Side Load Garage with 4ft Extension Elevation A



Optional 4' Garage Extension Elevation B



Optional Side Load Garage Elevation B



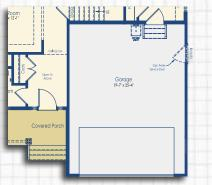
Optional Side Load Garage with 4ft Extension Elevation B

SQUARE FOOTAGE

4' Garage Extension+813 Car Side Load Garage Extension+244

*Floor plan dimensions are approximate

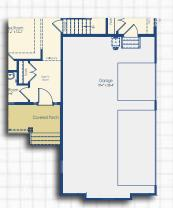
GARAGE OPTIONS



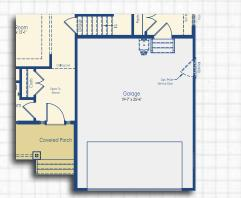
Optional 4' Garage Extension Elevation C



Optional Side Load Garage Elevation C



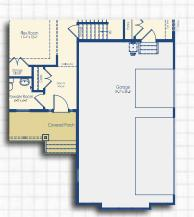
Optional Side Load Garage with 4ft Extension Elevation C



Optional 4' Garage Extension Craftsman Elevation



Optional Side Load Garage Craftsman Elevation



Optional Side Load Garage with 4ft Extension Craftsman Elevation

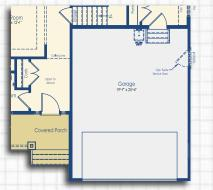
SQUARE FOOTAGE

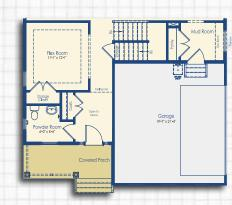
4' Garage Extension +81 3 Car Side Load Garage Extension +244 *Floor plan dimensions are approximate

GARAGE OPTIONS

SQUARE FOOTAGE

4' Garage Extension +81 3 Car Side Load Garage Extension +244 *Floor plan dimensions are approximate





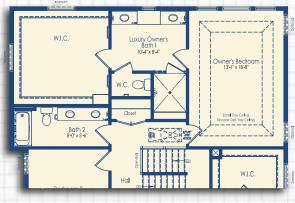
Optional 4' Garage Extension Modern Farmhouse Elevation

Optional Side Load Garage Modern Farmhouse Elevation

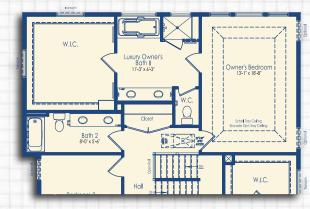


Optional Side Load Garage with 4ft Extension Modern Farmhouse Elevation

LUXURY OWNER'S SUITE OPTIONS

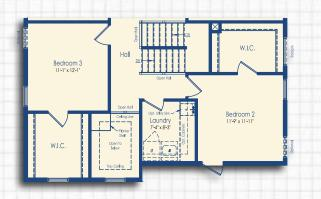


Optional Luxury Owner's Suite I

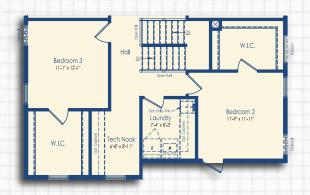


Optional Luxury Owner's Suite II

SECOND FLOOR OPTIONS

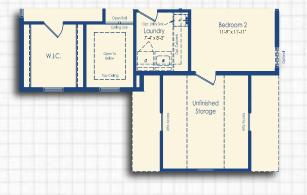


Optional Planter Shelf

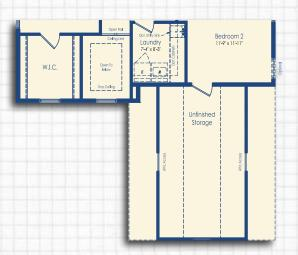


Optional Tech Nook

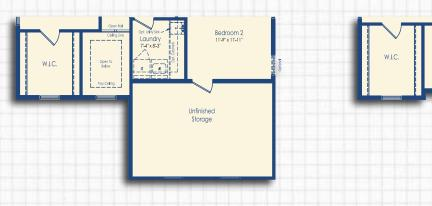
SECOND FLOOR UNFINISHED STORAGE OPTIONS



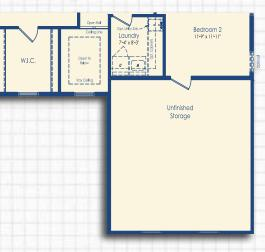
Unfinished Storage with Optional 4ft Garage Extension Elvevation A, Craftsman, and Modern Farmhouse



Unfinished Storage with Optional 3 Car Side Load Garage Extension Elvevation A, Craftsman, and Modern Farmhouse



Unfinished Storage with Optional 4ft Garage Extension Elvevation B



Unfinished Storage with Optional 4ft Garage Extension Elvevation B Unfinished Storage with Optional 4ft Garage Extension Elvevation C

Unfinished Storage with Optional 4ft Garage Extension Elvevation C

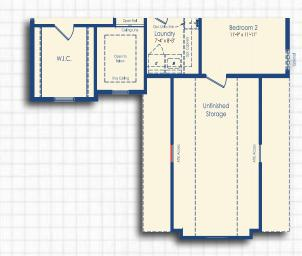
Open To Below "-4" x 8'-3

A A

Bedroom 2

Unfinished

Storage



SECOND FLOOR PORCH OPTIONS

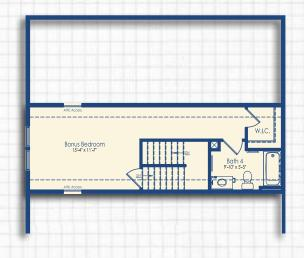


Optional Deck III with Rear Extention




Optional Covered Porch III with Rear Extention

THIRD FLOOR OPTIONS




Optional Third Floor Bonus Bedroom

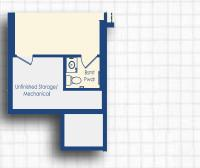
BASEMENT OPTIONS



Optional Finished Basement



Optional Wet Bar



Optional Basement Powder



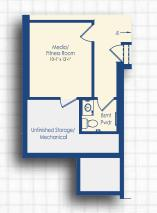
Optional Basement Bath

SQUARE FOOTAGE

Unfinished Basement	1,126
Finished Basement	826
Basement Powder	+34
Basement Bath	+53
Basement Bedroom	+172
Basement Media/Fitness Room	+135
*Floor plan dimensions are approximate.	



Optional Welled Exit



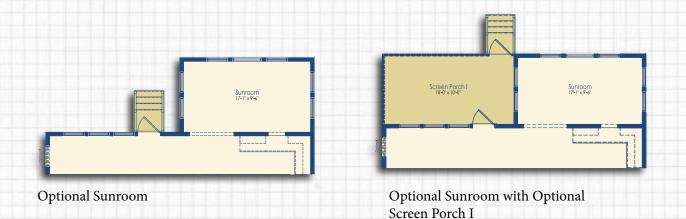


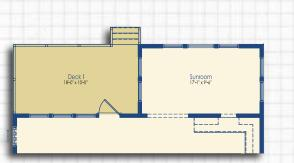
Optional Media/Fitness Room Optional Bedroom 5 with Basement Power Room

SUNROOM & PORCH OPTIONS

SQUARE FOOTAGE

Sunroom+180Screen Porch I+180Screen Porch II+180Covered Porch I+180Covered Porch II+180*Floor plan dimensions are approximate.



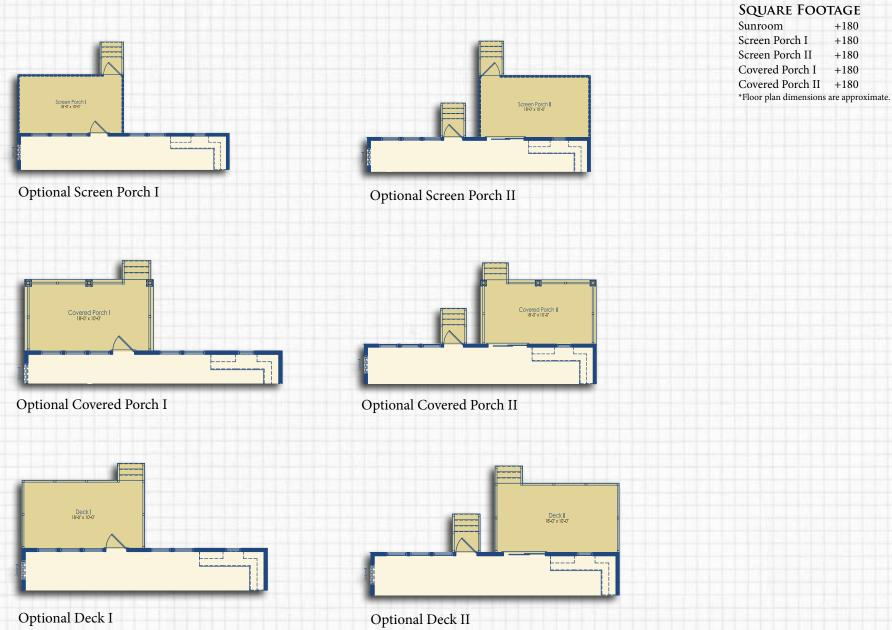


Optional Sunroom with Optional Deck I

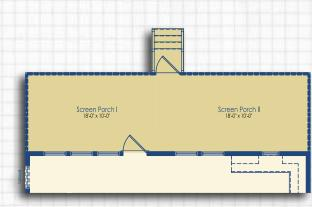


Optional Sunroom with Optional Covered Porch I

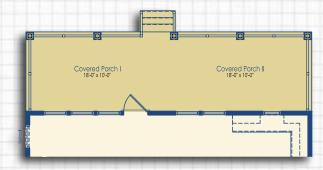
PORCH OPTIONS



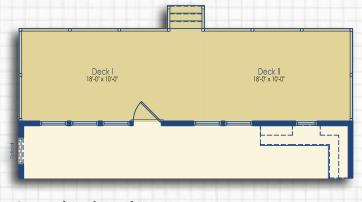
PORCH OPTIONS



Optional Screen Porch I & II



Optional Covered Porch I & II



Optional Deck I and II

V1.3 2.17.25 The Camellia[®] ©2025 Schell Brothers, LLC. Any unauthorized use is strictly prohibited without prior approval from Schell Brothers, LLC. Additional structural options beyond what is shown may be available. All information is subject to change without notice. See sales team for details.